Mon. Not. R. Astron. Soc. 426, 3051-3056 (2012)



Long-term stability of horseshoe orbits

Matija Ćuk,^{1★} Douglas P. Hamilton² and Matthew J. Holman³

¹Carl Sagan Center, SETI Institute, Mountain View, CA 94043, USA

Accepted 2012 August 19. Received 2012 August 9; in original form 2012 June 7

ABSTRACT

Unlike Trojans, horseshoe co-orbitals are not generally considered to be long-term stable. As the lifetime of Earth's and Venus's horseshoe co-orbitals is expected to be about a Gyr, we investigated the possible contribution of late-escaping inner planet co-orbitals to the lunar Late Heavy Bombardment. Contrary to analytical estimates, we do not find many horseshoe objects escaping after the first 100 Myr. In order to understand this behaviour, we ran a second set of simulations featuring idealized planets on circular orbits with a range of masses. We find that horseshoe co-orbitals are generally long lived (and potentially stable) for systems with primary-to-secondary mass ratios larger than about 1200. This is consistent with the results of Laughlin & Chambers for equal-mass pairs of co-orbital planets and the instability of Jupiter's horseshoe companions. Horseshoe orbits at smaller mass ratios are unstable because they must approach within 5 Hill radii of the secondary. In contrast, tadpole orbits are more robust and can remain stable even when approaching within 4 Hill radii of the secondary.

Key words: methods: numerical – celestial mechanics – Earth – planets and satellites: dynamical evolution and stability – planets and satellites: individual: Venus.

1 INTRODUCTION

A horseshoe orbit is a type of co-orbital motion where two bodies maintain the same average distance from the central object, while librating around points 180° apart in longitude. If one body is much more massive than the other, the smaller object's trajectory resembles a horseshoe when plotted in the frame rotating with the bodies' average mean motion. Horseshoe orbits were a little-known theoretical prediction (Brown 1911; Rabe 1961) until it was realized that Saturn's moons Janus and Epimetheus actually follow such paths (Smith et al. 1980).

The most detailed theoretical exploration of horseshoe orbits was undertaken by Dermott & Murray (1981a,b), and the same treatment is featured in the textbook by Murray & Dermott (1999). Using an analytical approach, Dermott & Murray (1981a) could not confirm that successive horseshoe loops repeat exactly, even in the restricted problem. Instead, they derived an estimate of possible drift during one horseshoe cycle, and extrapolated the lifetime of the horseshoe configuration assuming that these drifts over long periods of time behave like a random walk. With this approach, Dermott & Murray (1981a) derived the following formula for the horseshoe lifetime:

$$\tau \lesssim T/\mu^{5/3},\tag{1}$$

*E-mail: mcuk@seti.org

where T is the orbital period and μ is the secondary-to-primary mass ratio. While this formula was originally derived as a first-order estimate of how long the horseshoe motion may last (S. Dermott, private communication), it was later presented as a relatively firm upper limit on the lifetime of such configurations (e.g. Murray & Dermott 1999; Stacey & Connors 2008; Christou & Asher 2011). Note that this relation indicates that the observed horseshoe coorbitals Janus and Epimetheus can last longer than 10 Gyr, while Jovian horseshoes should be unstable on Myr time-scales (as confirmed numerically by Stacey & Connors 2008). Given that this relation is based on a relatively simple extrapolation, the ultimate intrinsic stability of horseshoe orbits must be explored using direct integrations which were not possible in the Voyager era.

The initial motivation for this study was the question of the source of late lunar impactors, usually termed the Late Heavy Bombardment (Chapman, Cohen & Grinspoon 2007). The formation of the Moon's giant Imbrium basin 3.85 Gyr ago, accompanied by many other smaller impacts, indicates that a population of impactors was present in near-Earth space about 700 Myr after the formation of the planets. While non-co-orbital inner Solar system planetesimals should have been mostly cleared out by then (Bottke et al. 2007), equation (1) indicates that horseshoe co-orbitals may linger for a Gyr or so. Equation (1) gives the horseshoe lifetimes of 1.6 Gyr for Earth and 0.7 Gyr for Venus, the right order of magnitude to explain the Late Heavy Bombardment (and consistent with previous numerical results; Tabachnik & Evans 2000). Furthermore, Scholl,

²Department of Astronomy, University of Maryland, College Park, MD 20742, USA

³Smithsonian Astrophysical Observatory, Cambridge, MA 02138, USA

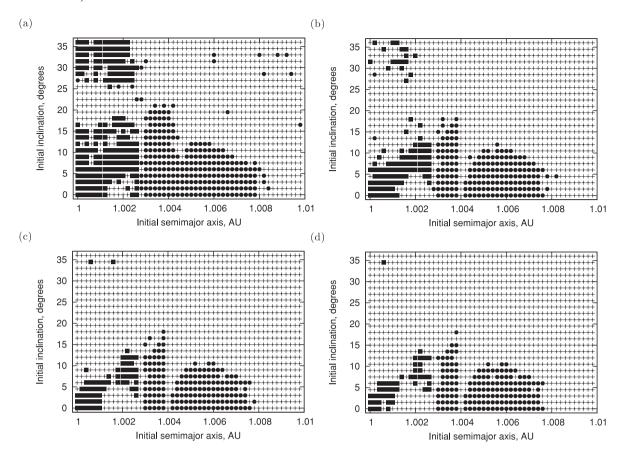


Figure 1. Remaining stable Trojans (squares) and horseshoe co-orbitals (circles) of Earth after (a) $10 \,\mathrm{Myr}$, (b) $100 \,\mathrm{Myr}$, (c) $300 \,\mathrm{Myr}$ and (d) $700 \,\mathrm{Myr}$. Pluses indicate unstable particles. At t=0, all orbits had e=0.05 and the same longitude of the node and pericentre as that of Earth.

Marzari & Tricarico (2005) found that Venus Trojans¹ may be also unstable on Gyr time-scales. While the question of late impactors on the Moon has motivated our original numerical experiments (Section 2), our study was eventually broadened to address the intrinsic stability of horseshoe co-orbitals in general (Section 3).

2 CO-ORBITALS OF EARTH AND VENUS

As we were initially interested in both horseshoe and tadpole coorbitals, we decided to place our test particles 60° ahead of the planet in longitude, consistent with both types of trajectories. 1000 particles were spaced on a uniform grid, with 25 different starting inclinations and 40 different initial semimajor axes. For both Earth and Venus co-orbitals, the semimajor axis range was 0.01 au, starting at the planet's mean distance, and the inclination range was 0° –36° (measured from the planet's orbital plane, with the same node). This range of initial distances covers about 1 Hill radius from the planet's own orbit, which is the expected size of the co-orbital region (see Section 3). All particles had initial eccentricities of 0.05 and the same longitude of pericentre as their parent planet. The eight planets were started at their initial positions on 2000 January 1, and their initial vectors and masses were obtained from Jet Propulsion Laboratory's Horizons online service. To integrate the particles' orbits, we used the swift-RMVS4 integrator (provided by Hal Levison), based on previous successful versions of swift (Levison & Duncan 1994). swift-RMVS4 is a 'democratic' symplectic integrator (cf. Wisdom & Holman 1991) that uses canonical heliocentric coordinates and is capable of resolving close encounters between test particles and planets, and the RMVS4 variant is notable for planets being insensitive to the presence of test particles (in previous versions, systems having identical planets but different massless particles would slowly diverge). With RMVS4, the whole grid would experience the same planetary perturbations, even though the computation is divided between 40 different processors. We used a time step of 3 d for all runs. The Earth and Venus grids were integrated for 700 Myr and 1 Gyr, respectively. Particles that collided with the Sun or a planet, or reached 100 au from the Sun, were removed from the simulation. All computations in this section were completed on Harvard University's computing cluster 'Odyssey'.

Fig. 1 shows the results of our integrations of Earth co-orbitals. Panels (a)–(d) show the distribution of surviving horseshoe and tadpole objects on the grid of initial conditions, at 10, 100, 300 and 700 Myr, respectively. Fig. 2 shows the results for the Venus co-orbital grid, in the same format. The inner part of both planets' co-orbital region is taken up by Trojan librators, while the outer part is populated by horseshoe co-orbitals, as expected (Murray & Dermott 1999).² In both cases, Trojans appear to be unstable at specific inclinations, an effect of secular resonances (Brasser & Lehto 2002; Scholl et al. 2005). As found before by Scholl

¹ Here we use 'Trojan' to mean a tadpole co-orbital of any celestial body.

 $^{^2}$ Particles found over more than 180° of mean longitude in the frame rotating with the planet's mean motion were considered to be on horseshoe orbits, while those confined to a smaller range of longitudes were assumed to be Trojans.

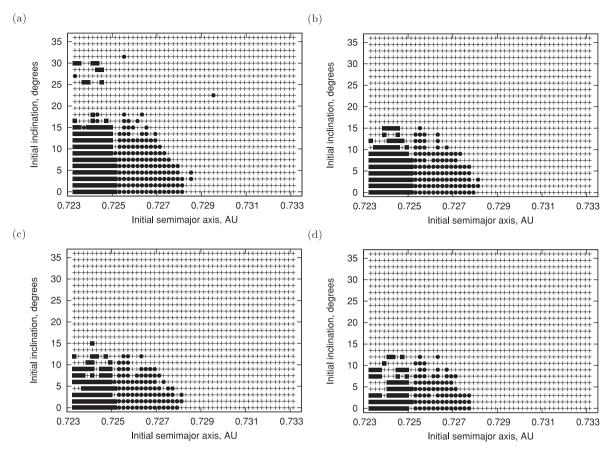


Figure 2. Remaining stable Trojans (squares) and horseshoe co-orbitals (circles) of Venus after (a) $10 \,\mathrm{Myr}$, (b) $100 \,\mathrm{Myr}$, (c) $300 \,\mathrm{Myr}$ and (d) $700 \,\mathrm{Myr}$. Pluses indicate unstable particles. At t = 0, all orbits had e = 0.05 and the same longitude of the node and pericentre as that of Venus. This integration was continued to 1 Gyr with little change from panel (d).

et al. (2005) for Venus, horseshoe co-orbitals are most stable at low inclinations. Contrary to our expectations from equation (1), many horseshoe co-orbitals appear to be stable at longer time-scales, and there is little change in the number of stable horseshoe objects between 300 Myr (panel c) and 700 Myr (panel d) in both figures. The evolution of the two grids is summarized in Fig. 3, which shows the number of survivors in each population over time. The number of surviving horseshoe co-orbitals of both planets seems to plateau after a couple hundred Myr, and there are barely any escaping horseshoe particles after 500 Myr. Trojans appear to have more of a long-lived but unstable tail, but also appear incapable of adding sufficiently to the Late Heavy Bombardment.

It is interesting to compare our results to the orbit of the most long-lived temporary horseshoe co-orbital of Earth, 2010 SO16 (Christou & Asher 2011). It has a somewhat higher eccentricity that our grid (0.075 versus 0.05), and its semimajor axis semiamplitude (0.004 au) and inclination (14°,5) place it on the edge of the peninsula of instability near the centre of Fig. 1(a), which becomes a vertical gap in panels (b)–(d). Therefore, our integrations are consistent with a relatively long-lived, but ultimately unstable nature of this object (Christou & Asher 2011).

Our results diverge from those of Scholl et al. (2005) for Venus Trojans. They identified a subset of 30 most stable low-inclination Trojans of Venus and followed them for 1 Gyr, during which time all of the particles became unstable. Figs 2 and 3 show that there is still a significant number of surviving Venus Trojans at 1 Gyr, which were unlikely to be missed by Scholl et al. (2005). Apart from the time-scale, we also find different profile of Trojan loss for Venus;

our results show a slow exponential-like decay, while the population drops approximately linearly for Scholl et al. (2005). Despite the small numbers of particles, we find that our results are significantly different statistically. Scholl et al. (2005) also used SWIFT, so it is unlikely that the difference is an artefact of our integration schemes.

We hypothesize that there is a hidden physical parameter that makes our Venus Trojans more stable than those of Scholl et al. (2005). We explored the possibility that the divergence of planetary orbits due to chaos (Laskar 1994, 2008) may lead to different incarnations of the Solar system in our simulations, which could have consequences for the stability of co-orbitals. In particular, the strength of the normal mode associated with the eccentricity of Mercury can vary significantly over time, possibly also affecting the secular behaviour of Venus Trojans. In order to test this, we integrated a subset of relatively stable co-orbitals of both Earth and Venus 10 times with slightly different initial conditions (achieved by changing the distance of Earth from the Sun by a very small amount). While the integrations did diverge, there was no real difference in the stability of co-orbitals over 500 Myr. We therefore think that the secular state of the system is not the reason for the discrepancy between the results of Scholl et al. (2005) and our own. One remaining possibility is that planetary mean motions may be slightly different between our runs and those of Scholl et al. (2005). We did not take care to avoid 'cold start' issues and match the mean motions of planets precisely to the observed values (as symplectic integrators take large steps, correct initial conditions can generate an orbit that is slightly different from the correct one). Therefore, if some combination of planetary motions is near-resonant with

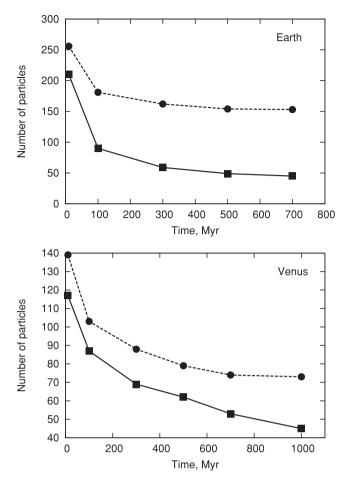


Figure 3. The number of surviving particles on tadpole (squares) and horseshoe (circles) orbits as a function of time, for the co-orbitals of Earth (top) and Venus (bottom).

Trojan librations (cf. Nesvorný & Dones 2002), it would be very sensitive to small changes in the planets' orbital periods, and may have very different effects in our simulations and those of Scholl et al. (2005). However, this issue is too tangential to explore here in more detail, as we are mainly concerned with the stability of horseshoe co-orbitals. We therefore leave this discrepancy unresolved.

3 CO-ORBITALS IN SINGLE-PLANET SYSTEMS

While the co-orbitals may not be a source of late lunar impactors, we are still interested in the issue of their intrinsic stability. Some horseshoe co-orbitals of Earth and Venus appear to be long-term stable, in defiance of equation (1). In order to study their intrinsic stability, we decided to run a number of numerical experiments in planar systems with only one planet on a circular orbit. By eliminating other planets we can make sure that any instabilities are not due to their perturbations, and also significantly speed up our integrations. First, we ran seven simulations in which our lone planet had mass of $\mu = 10^{-2} + k \times 0.5$, where k = 1 - 6. 20 test particles were placed 60° ahead of the planet, uniformly spaced between the Trojan-horseshoe boundary at $\Delta a_1 = a_0 \sqrt{8/3\mu}$ and the Hill radius $\Delta a_2 = a_0 (\mu/3)^{1/3}$ (the co-orbital region is actually about 20 per cent wider than a Hill radius, but here we are only interested in the most stable particles). The planet was assumed to orbit a solar-mass star

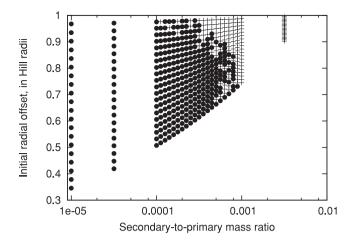


Figure 4. Initial radial displacement Δa (in planet's Hill radii) of stable (circle) and unstable (pluses) particles as a function of planet mass in our idealized one-planet, 10^8 -orbit simulations. For each planet mass, 20 particles were evenly distributed between the Trojan–horseshoe boundary and 1 Hill radius beyond the planet's orbital distance, 60° ahead of the planet in longitude. Most (but not all) of these orbits are horseshoes.

at 1 au and the time step was $10 \, d$. All particles were followed for 10^8 orbits. Results are plotted in Fig. 4.

The boundary between stable and unstable particles is not clearcut in either initial semimajor axis or planet mass. As the mass range $\mu = 10^{-4} \text{to} 10^{-3}$ was found to contain the stability–instability transition, we filled in that region of phase space with more closely spaced initial conditions. Note that some of the innermost stable particles along the horseshoe-Trojan boundary actually follow tadpole orbits. In any case, it appears that all horseshoe co-orbitals become unstable once the planet mass reached about one Jupiter mass ($\mu \simeq$ 0.001). After we obtained this result, we realized that Laughlin & Chambers (2002) reached a similar conclusion when they studied horseshoe configurations of two equal-mass planets. They found that two Saturn-sized planets can make a stable pair (at $\mu = 3 \times 10^{-4}$ each), but more massive ones cannot. It appears that the stability boundary depends only on the total mass in two bodies, regardless of how it is distributed. This is, in fact, expected from the equations of motion of the system which predict dependence on only the sum of the co-orbital masses (Yoder et al. 1983). However, given how 'fuzzy' the boundary appears in Fig. 4, it is very likely that some other parameter of the horseshoe contributes to its stability.

In Fig. 5, we plot the minimum approach angle of stable particles' guiding centres against the planet's mass.³ It is now clear that stable horseshoe particles' guiding centres appear to be restricted to a relatively well-defined area which disappears for $\mu \gtrsim 10^{-3}$. The upper boundary of this region is almost independent of planet mass, and corresponds to the Trojan–horseshoe dividing line. Murray & Dermott (1999) show how, when crossing the planet's heliocentric distance at the closest approach to the planet, the guiding centres of horseshoe particles must always pass closer than 23°.5 of the planet, while the Trojans stay further away. Our integrations agree with this result, as most stable particles above the dashed line in Fig. 5 are actually on tadpole orbits (they were initially placed exactly on the Trojan–horseshoe boundary).

³ The guiding centre is a point that has the same semimajor axis and mean longitude as the particle itself, but with zero orbital eccentricity. In a rotating reference frame, the guiding centre is the centre of the particle's epicycle.

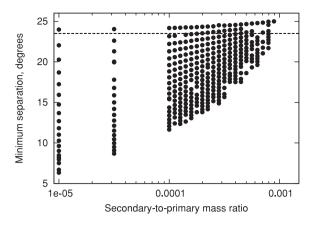
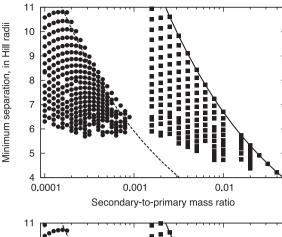


Figure 5. Smallest distance in mean longitude from the planet for stable particles with initial conditions plotted in Fig. 4. The particles were integrated for 10⁸ orbits. The theoretical boundary between tadpole and horseshoe orbits at closest approach (23°.5) is plotted by the dashed line. Most (but not all) particles above the line are on tadpole orbits.

The bottom boundary of the stable region is curved, and appears to be a relatively weak function of planet mass. As planetary encounters usually scale with the Hill radius of the planet, we replotted the same data in Fig. 6, where the minimum distance between the particle and the planet was expressed in Hill radii $[R_{\rm H} = a_0(\mu/3)^{1/3}]$ rather than degrees. The minimum distance for stable horseshoe coorbitals appears to have a lower boundary at 5 $R_{\rm H}$, which keeps their guiding centres at least 5.5 $R_{\rm H}$ from the planet. This seems to be the determining factor for the lack of stability for horseshoes of Jupitermass and larger planets; even the innermost horseshoe trajectory for planets of this size experiences a relatively close approach to the planet at the horns of the horseshoe. This critical mass for horseshoe stability ($\mu \simeq 1/1200$) is the real explanation for the instability of Jupiter horseshoe co-orbitals (Stacey & Connors 2008), and the stability of low-mass systems like Janus and Epimetheus, rather than equation (1). Furthermore, as noted by Dermott & Murray (1981a) and demonstrated in Fig. 4, a larger part of the co-orbital region is taken by horseshoes for smaller secondary mass.

This 5 $R_{\rm H}$ (or 5.5 $R_{\rm H}$ for guiding centres) minimum close-approach distance applies only to horseshoe co-orbitals. We also integrated a number of Trojan orbits for planets of larger mass (squares in Fig. 6) and found that Trojans of high-mass planets can approach within 4 $R_{\rm H}$ of the planet and still be stable over 10^8 orbits. It is not clear if the Trojans are intrinsically more stable than horseshoes when subjected to the same planetary perturbations, or the minimum distance simply decreases with increasing planet mass. Not coincidentally, the stable region for Trojans in Fig. 6 disappears at about the same mass ratio at which the Lagrange point becomes unstable, $\mu = 0.04$ (Murray & Dermott 1999).

In order to check that our results are not integrator dependent, we ran a second set of simulations with some of the same initial condition propagated using the HNBody symplectic integrator (Rauch & Hamilton 2002, 2012). Fig. 7 shows the results of these integrations, which also ran for 10^8 orbits, but the closest approach distance was calculated every time step (in Fig. 6 the minimum distance was only computed for output times 0.1 Myr apart). While some stable horseshoe co-orbitals do occasionally approach as close as 4 $R_{\rm H}$ to the planet, the region of contiguous horseshoe stability ends at 5 $R_{\rm H}$, in agreement with Fig. 6.



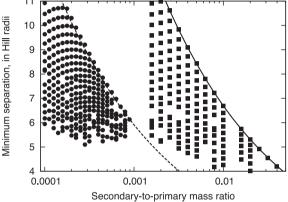


Figure 6. Smallest distance from the planet (in planetary Hill radii) for the stable particles' guiding centres (top panel) and the particles themselves (bottom panel). Circles plot stable particles from Figs 4 and 5 and squares plot a separate set of stable Trojans of higher mass planets. The dashed and solid lines plot the distance of the tadpole–horseshoe boundary and the triangular Lagrange point, 23°.5 and 60° from the planet in longitude, respectively. No stable horseshoe co-orbitals approach within 5 Hill radii of the planet, while Trojans of massive planets can approach within 4 Hill radii.

4 CONCLUSIONS

Using direct numerical integrations, we find that a substantial number of horseshoe co-orbitals of Earth and Venus appear to be long-term stable. Some of the low-inclination Trojans of these two planets are also stable over 1 Gyr, but the escapes from the stable region continue throughout the simulations, likely due to secular interactions with the planets (Brasser & Lehto 2002; Scholl et al. 2005). More work is needed to ascertain if any of the Trojans of Earth and Venus are stable over the Solar system's lifetime, and if not, what are the time-scales and exact mechanisms of their instability. In any case, the lack of observed primordial co-orbitals of Earth or Venus, together with our finding of their relative stability, indicate that these objects were not an important contribution to late bombardment on Earth and the Moon.

We also integrated a number of horseshoe co-orbitals in planar, circular one-planet systems. We find that only planets smaller than about one Jupiter mass ($\mu=1/1200$ or smaller) can have stable horseshoe co-orbitals. The main reason for this stability boundary is that the horns of the horseshoe approach too close to the planet (in terms of the planet's Hill radii) for more massive planets. This result is in agreement with the work of Laughlin & Chambers (2002) on equal-mass planet pairs, the known instability of Jupiter horseshoes,

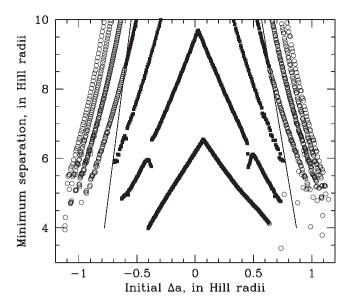


Figure 7. Closest approach to planet in Hill radii against the initial radial displacement (from a Lagrange point) for co-orbital particles stable over 10^8 orbits. Each linear feature is comprised of stable horseshoe (open circles towards the sides of the plot) and tadpole (small squares near the centre of the plot) co-orbitals for one particular secondary mass. The innermost triangular peak corresponds to $\mu=0.01$ and the outermost to $\mu=10^{-6}$, and the others are for masses spaced $\Delta\log{(\mu)}=0.5$ apart. The thin solid line plots the 23°.5 horseshoe–Trojan boundary. These initial conditions were integrated using HNBody symplectic integrator (Rauch & Hamilton 2002, 2012), and the minimum distance from the planet was calculated at every time step.

and the long-term stability of the only observed horseshoe pair, Janus and Epimetheus.

ACKNOWLEDGMENTS

MĆ thanks Hal Levison for providing his swift-RMVS4 numerical integrator. This work was done while MĆ was Daly Postdoc-

toral Fellow at Harvard University and Clay Postdoctoral Fellow at the Smithsonian Astrophysical Observatory. Numerical integrations were completed on Harvard University's Odyssey cluster and at the University of Maryland. We thank Carl Murray for a helpful review.

REFERENCES

Bottke W. F., Levison H. F., Nesvorný D., Dones L., 2007, Icarus, 190, 203 Brasser R., Lehto H. J., 2002, MNRAS, 334, 241

Brown E. W., 1911, MNRAS, 71, 438

Chapman C. R., Cohen B. A., Grinspoon D. H., 2007, Icarus, 189, 233

Christou A. A., Asher D. J., 2011, MNRAS, 414, 2965

Dermott S. F., Murray C. D., 1981a, Icarus, 48, 1

Dermott S. F., Murray C. D., 1981b, Icarus, 48, 12

Laskar J., 1994, A&A, 287, L9

Laskar J., 2008, Icarus, 196, 1

Laughlin G., Chambers J. E., 2002, AJ, 124, 592

Levison H. F., Duncan M. J., 1994, Icarus, 108, 18

Murray C. D., Dermott S. F., 1999, Solar System Dynamics. Cambridge Univ. Press, Cambridge

Nesvorný D., Dones L., 2002, Icarus, 160, 271

Rabe E., 1961, AJ, 66, 500

Rauch K. P., Hamilton D. P., 2002, BAAS, 34, 938

Rauch K. P., Hamilton D. P., 2012, ascl.soft, 1010

Scholl H., Marzari F., Tricarico P., 2005, AJ, 130, 2912

Smith B. A., Reitsema H. J., Fountain J. W., Larson S. M., 1980, BAAS, 12,

Stacey R. G., Connors M., 2008, Planet. Space Sci., 56, 358

Tabachnik S. A., Evans N. W., 2000, MNRAS, 319, 63

Wisdom J., Holman M. J., 1991, AJ, 102, 1528

Yoder C. F., Colombo G., Synnott S. P., Yoder K. A., 1983, Icarus, 53, 431

This paper has been typeset from a TEX/LATEX file prepared by the author.